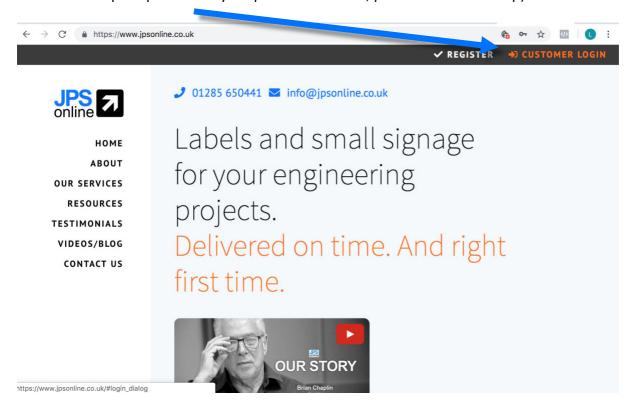




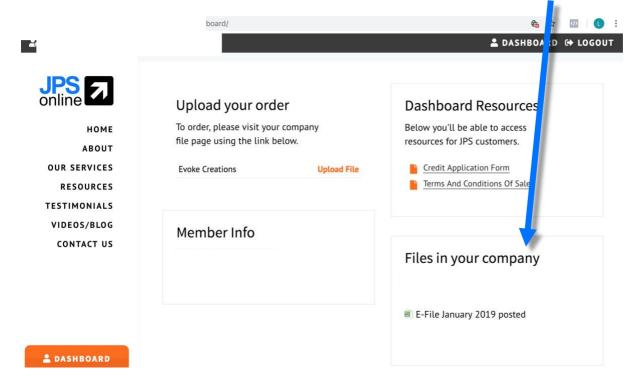


Accessing the Order Form E-File from JPSONLINE

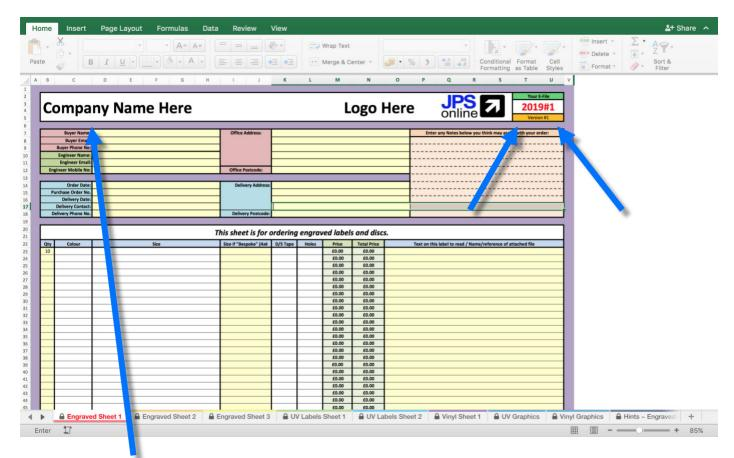
1. Login (your login details should have been emailed to you. When you log on for the first time you will be prompted to set your password – if not, please contact us asap).



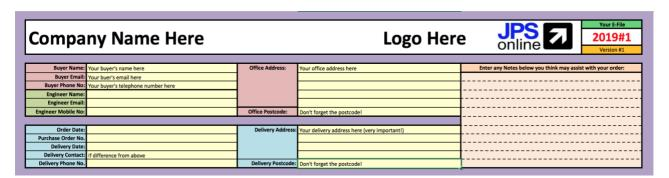
2. Access your company's personalised dashboard and download the order form 'E-File'

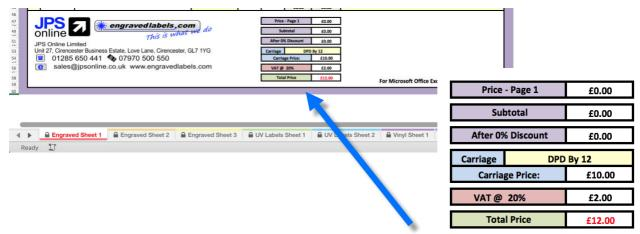


3. Familiarise yourself with the workbook and ensure all of your company's personalised label/ signage sheets are all present and correct (at the bottom - with tips).




- a. Your company name and logo should appear in the top left hand corner
- b. Ensure it is the correct year 2019 (each year prices & discounts vary)
- **4.** Add **your personal details**, including contact number and shipping address this is required for shipping. Inclusion of mobile number is essential to receive text notification from the carrier of your one-hour delivery window.





a. Scroll down on the 1st sheet also referred to as the 'Master Sheet', the **total price** is calculated which includes ALL of the labels/ signage that you order, breaking the cost down with VAT, shipping costs and options. It will also calculate any discounts that your company receives. Please note, default shipping is DPD by 12 the next day.

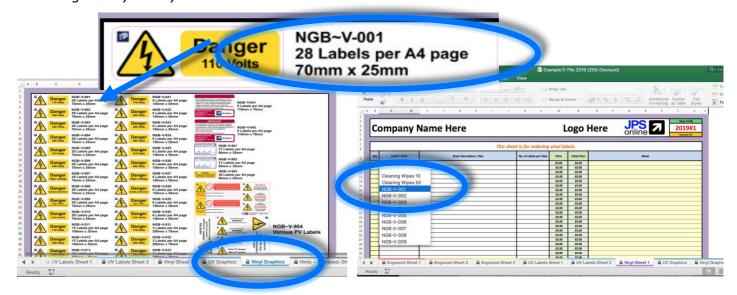


HINT: Various shipping options are available and are instantly added to your total.



HINT: The sheets across the bottom correlate to various labels/ signage that your company uses, familiarise yourself with them by clicking through.

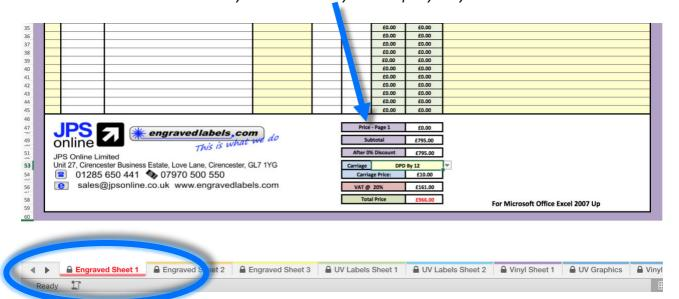
HINT: The sheets labelled VINYL GRAPHICS, UV GRAPHICS & ENGRAVED GRAPHICS include examples of the labels/ signage that your company uses for you to cross-reference, in order to ensure you are ordering exactly what you want.



5. To place your order, select the relevant sheet e.g. if you wanted to order the NGB~V~001 from VINYL GRAPHICS – go to VINYL SHEET 1 to order and select the corresponding code, colour, quantity, etc.



HINT: When you do this, the total, as mentioned earlier, is automatically calculated on the first 'Master Sheet' at the bottom and includes any discounts that your company may receive.



- 6. When adding in specific details for your order please carefully ensure you have completed the following correctly...
- a) The correct quantity be sure to know how many per sheet you are ordering
- b) The colour a visual representation of this can be seen in the cell once you have selected from the drop down.



c) The correct **label code** and **size** have been entered & correlate- you may ask for a bespoke size if required.



d) If you would like **double-sided sticky tape** attached to the back (D/S) select yes from the drop down, if none leave blank.



e) If you would like **fixing holes** - select the quantity from the drop down, if none leave blank.

for ordering engra							
" (Ask	D/ ſape	Holes					

f) Add text exactly how you want it to appear on the label/ signage. If you would like ascending numbers on each individual label/ signage e.g. 1-100, please write it as **1>100 inclusive**. If you have more detailed text that doesn't fit the cell, then add a note to 'see attached Excel file'.

S C S	5.
•	Text on this label to read / Name/reference of attached file
	1 > 100 inclusive
	Please see attached excel file
7	

HINT: ENGRAVED, UV & VINYL SHEETS ARE ALL SLIGHTLY DIFFERENT due to the way they are manufactured, so please pay careful attention when ordering different types

ENGRAVED

This sheet is for ordering engraved labels and discs.								
Qty	Colour	Size	Size if "Bespoke" (Ask	D/S Tape	Holes	Price	Total Price	Text on this label to read / Name/reference of attached file
10		29mm x 19mm				£1.00	£10.00	1 > 100 inclusive
						£0.00	£0.00	Please see attached excel file
						£0.00	£0.00	
						£0.00	£0.00	
						£0.00	£0.00	
						£0.00	£0.00	

VINYL

	This sheet is for ordering vinyl labels.							
Q	y Label / Code	No. of Labels per Pack	Price	Total Price	Notes			
10	0 NGB-V-005	Danger - 415 Volts, 70mm x 25mm	28	£7.95	£795.00			
	NGB-V-001	▼ Danger - 110 Volts, 70mm x 25mm	28	£7.95	£0.00			
				£0.00	£0.00			
		·		£0.00	£0.00			
				£0.00	£0.00			
			1	£0.00	50.00			

UV

	This sheet is for ordering UV printed labels.							
Qty	Colour	Label / Code	Label Description / Size	Holes	Price	Total Price	Text on this label to read / Name/reference of attached file	
	Red - White	120mm x 60mm	▼		£5.20	£0.00		
					£0.00	£0.00		
					£0.00	£0.00		

7. Once you have proof read and double checked that everything is correct you are ready to place your order!

Make a note of the total amount on the front, first 'Master Sheet' and send your E-File as an attachment to your procurement department & cc: <u>info@jpsonline.co.uk</u> (as we can start preparing your order).

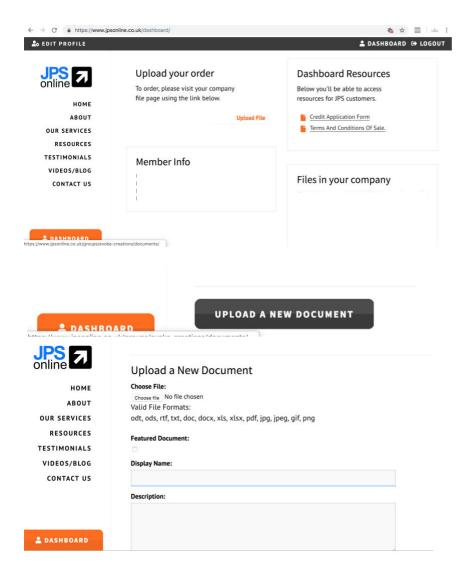
Include the following info:

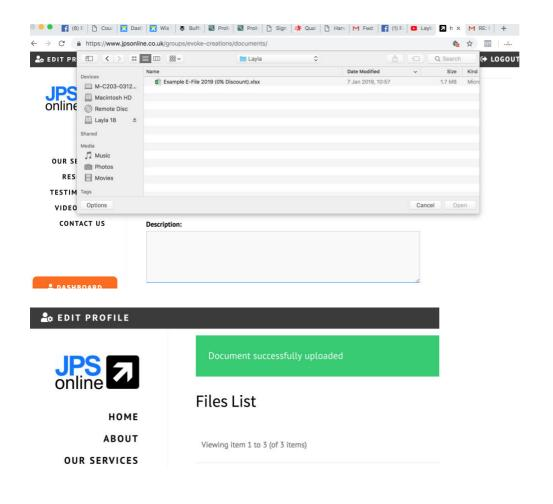
'Please supply as per attachment value = & order number.'

OR

Alternatively, you can upload the E-file online through your company's dashboard at www.JPSonline.co.uk.

Go to your dashboard > upload file > select the relevant file > add a note - as above 'Please supply as per attachment value = (amount in full) & order number' and then submit.





The accompanying video tutorial can be found by scanning the QR Code or by following this link: https://www.jpsonline.co.uk/videos/e-file-video-tutorial/

